

The internal grippers dip into drillings, enlarge their external diameter by expansion of the silicone membrane, under pressure, and thus frictionally engaged hold to the bore wall. When pressure is switched off, the silicone membrane self-reliant retracts into the grippers inside due to its elastic behavior.

### Advantages:

Minimum installation size possible

Width across flats for assembly

Minimum immersion depth

Low gripper weight

Simple gripper principle

Cost-efficient

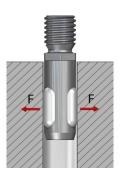
Quick membrane replacement possible

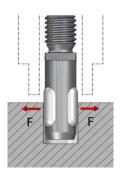
Indirect request via pressure switch in the supply line possible

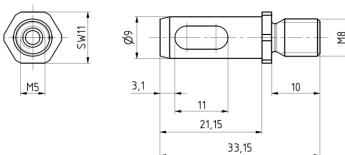


Technical specifications	GIS009
Working pressure [bar]	3 - 6
Grip force at 6 bar [N]	17
For bore diameter [mm]	9,1 – 10,0
Allowed component weight [kg]	1,7
Gripper weight [kg]	0.01
Compressed air connection Ø	M5
Assembly Ø	M8
Stroke cycles at ideal application conditions	500.000
Membrane material	Silicone rubber
Temperature range	-40° C to 300° C

Limits of the application range		
Minimum immersion depth of the membrane [%]	80	
To protect the membrane from damage at low	DU - DOIS 100/	
installation depth, use customers hull	DH = DGIS+10%	
Reduced grip force, when the membrane is not completely covered		







# Internal gripper lowering Ø009... G-GIS009 External diameter 9, screw thread M8 Replacement tube EG-GI009-S for internal gripper counter bore GIS009



Pos.	Description
1	Hull
2	Arbor
3	Tube
4	Counter sunk screw



The internal grippers dip into drillings, enlarge their external diameter by expansion of the silicone membrane, under pressure, and thus frictionally engaged hold to the bore wall. When pressure is switched off, the silicone membrane self-reliant retracts into the grippers inside due to its elastic behavior.

## Advantages:

Minimum installation size possible

Width across flats for assembly

Minimum immersion depth

Low gripper weight

Simple gripper principle

Cost-efficient

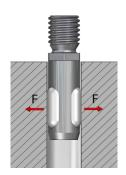
Quick membrane replacement possible

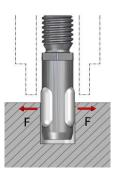
Indirect request via pressure switch in the supply line possible

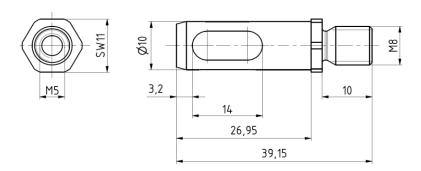


Technical specifications	GIS010
Working pressure [bar]	3 - 6
Grip force at 6 bar [N]	20
For bore diameter [mm]	10,1 – 11,0
Allowed component weight [kg]	2
Gripper weight [kg]	0.013
Compressed air connection Ø	M5
Assembly Ø	M8
Stroke cycles at ideal application conditions	500.000
Membrane material	Silicone rubber
Temperature range	-40° C to 300° C

Limits of the application range		
Minimum immersion depth of the membrane [%]	80	
To protect the membrane from damage at low	DII DOIS 100/	
installation depth, use customers hull	DH = DGIS+10%	
Reduced grip force, when the membrane is not completely covere	d	









Internal gripper lowering Ø010		
G-GIS010	External diameter 10, screw thread M8	
Replacement tube		
EG-GI010-S	for internal gripper counter bore GIS010	

Pos.	Description
1	Hull
2	Arbor
3	Tube
4	Counter sunk screw



The internal grippers dip into drillings, enlarge their external diameter by expansion of the silicone membrane, under pressure, and thus frictionally engaged hold to the bore wall. When pressure is switched off, the silicone membrane self-reliant retracts into the grippers inside due to its elastic behavior.

## Advantages:

Minimum installation size possible

Width across flats for assembly

Minimum immersion depth

Low gripper weight

Simple gripper principle

Cost-efficient

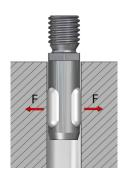
Quick membrane replacement possible

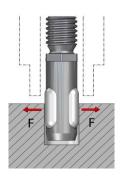
Indirect request via pressure switch in the supply line possible

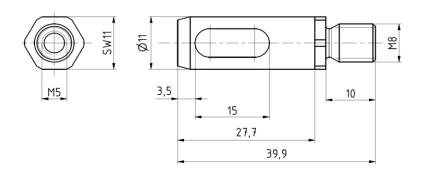


Technical specifications	GIS011
Working pressure [bar]	3 - 6
Grip force at 6 bar [N]	25
For bore diameter [mm]	11,1 – 12,0
Allowed component weight [kg]	2,5
Gripper weight [kg]	0.016
Compressed air connection Ø	M5
Assembly Ø	M8
Stroke cycles at ideal application conditions	500.000
Membrane material	Silicone rubber
Temperature range	-40° C to 300° C

Limits of the application range		
Minimum immersion depth of the membrane [%]	80	
To protect the membrane from damage at low	DII DOIC 100/	
installation depth, use customers hull	DH = DGIS+10%	
Reduced grip force, when the membrane is not completely covered		









Internal gripper lowering Ø011		
G-GIS011	External diameter 11, screw thread M8	
Replacement tube		
EG-GI011-S	for internal gripper counter bore GIS011	

Pos.	Description
1	Hull
2	Arbor
3	Tube
4	Counter sunk screw



The internal grippers dip into drillings, enlarge their external diameter by expansion of the silicone membrane, under pressure, and thus frictionally engaged hold to the bore wall. When pressure is switched off, the silicone membrane self-reliant retracts into the grippers inside due to its elastic behavior.

## Advantages:

Minimum installation size possible

Width across flats for assembly

Minimum immersion depth

Low gripper weight

Simple gripper principle

Cost-efficient


Quick membrane replacement possible

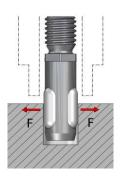
Indirect request via pressure switch in the supply line possible

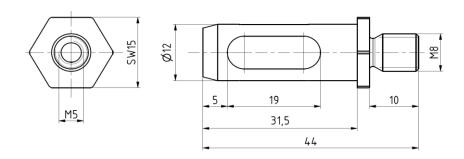


Technical specifications	GIS012
Working pressure [bar]	3 - 6
Grip force at 6 bar [N]	30
For bore diameter [mm]	12,1 – 13,5
Allowed component weight [kg]	3
Gripper weight [kg]	0.023
Compressed air connection Ø	M5
Assembly Ø	M8
Stroke cycles at ideal application conditions	500.000
Membrane material	Silicone rubber
Temperature range	-40° C to 300° C

Limits of the application range		
Minimum immersion depth of the membrane [%]	80	
To protect the membrane from damage at low	DH = DGIS+10%	
installation depth, use customers hull		
Reduced grip force, when the membrane is not completely covered	d	









Internal gripper lowering Ø012		
G-GIS012	External diameter 12, screw thread M8	
Replacement tube		
EG-GI012-S	for internal gripper counter bore GIS012	

Pos.	Description
1	Hull
2	Arbor
3	Tube
4	Counter sunk screw